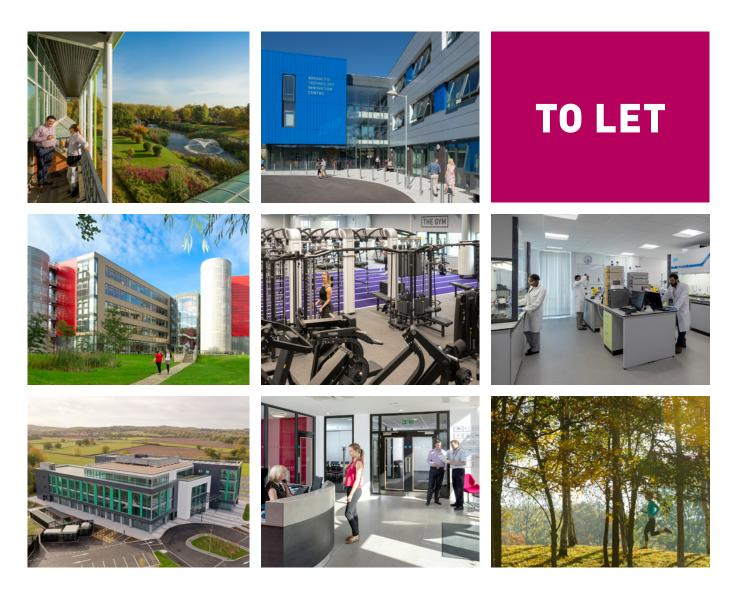
# LOUGHBOROUGH UNIVERSITY SCIENCE & ENTERPRISE PARK

# www.lusep.co.uk



#### FROM 500 SQ FT TO 30,000 SQ FT

# Research and development space available on one of Europe's largest combined university and science parks



FLEXIBLE, HIGH QUALITY OFFICE, LAB & WORKSHOP SPACE



EXCELLENT CENTRAL LOCATION, minutes from M1



WORLD-CLASS RESEARCH & SKILLS BASE



SPORT, LEISURE & BUSINESS FACILITIES



DESIGN & BUILD PLOTS Enterprise Zone status

### Location

One of the most accessible sites in the UK. LUSEP is a 95 hectare science park (84 hectares in Enterprise Zone) adjacent to a leading UK university\* with particular strengths in engineering and advanced technologies and a high calibre graduate workforce. LUSEP is a mature parkland development on the northern boundary of Loughborough and the edge of the National Forest, minutes from the national motorway network.

#### **Connectivity**


» 1 mile from the M1 (J23)

» 1 mile from Midland Mainline

- » London St Pancras 75 minutes
- » Leicester 10 minutes
- » Nottingham 15 minutes
- » Derby 20 minutes
- » 7 miles from East Midlands Airport » 80+ UK and global destinations
- » Major global air freight hub







#### About LUSEP

LUSEP is home to an established community of 90 knowledge-based organisations including start-ups, tech unicorns and global brands which thrive alongside Loughborough University's flagship research centres in an environment that encourages collaboration.

Flexible and high-quality office, lab and workshop space including high bays are available from 500 to 30,000 sq ft in multi-occupancy or single-occupancy buildings. Contact us today to find out how space can be adapted to meet your precise needs.

### **Specification**

#### Offices

A variety of spaces are available, furnished or unfurnished, many with

- » full access raised floors
- » suspended ceilings with recessed lighting
- » radiator heating with additional comfort air ventilation

#### Lab and workshop space

A variety of space with mixed specification, some of which includes

» fume hood air extraction » vinyl flooring and lab benching


# **Exceptional LUSEP offer**

Below is a list of some of the managed inclusive services covered by the service charge

- » Maintenance » On-site science park management team and cleaning of common areas
- » Access control systems » External glass and access cards
- » Reception services
- » On-site security
- » Lift maintenance
- » Mail delivery and collection in most buildings
- » Meeting rooms
- » Building fabric maintenance » Grounds and gardens

cleaning

- maintenance » Mechanical and ventilation
- maintenance
- » Fully-fitted kitchens and breakout areas
- » General and recycled waste
- Super-fast broadband and competitive  $\overline{\sim}$ packages to suit your needs
- 📇 🖁 Green travel plan, free campus bus service, electric charge points, SmartGo discount scheme
- <u>ر</u>کے Fully accessible site



\* Loughborough University is in the top ten of every national league table and the top university in the East Midlands; number one in the world for sports-related subjects in the QS World University Rankings by Subject 2020; a Five Stars Plus institution in the International QS Stars scheme 2020 - one of only 13 worldwide.







### **Distinctive added value**

What sets LUSEP apart from the competition is the combination of outstanding facilities, an attractive parkland setting and excellent opportunities for inter-company and university collaboration. This creates a truly unique environment for high-growth businesses to attract and retain the best staff. Benefits include preferential rates for the extensive services and amenities on the University's 438 acre single-site campus.

The campus is home to the UK's largest concentration of world-class facilities across a range of sports.

Stand-out facilities adjacent to LUSEP include two multi award-winning conference centres, a four-star hotel and spa and £1m fitness centre.



### **EPC**

A copy of the current EPC is available upon request.

# RATING

Details on request.

# TERMS

New leases available on effectively full repairing terms. Rental details on request.

LUSEP is subject to a service charge for the common areas, maintenance and inclusive services.

# VAT

Prices are quoted excluding VAT.

### Viewing

Strictly by appointment

**Mike Allwood** E: mra@andash.co.uk T: 07969 149386

**Jane Taylor** E: jt@andash.co.uk T: 07711 484874

#### **Robbie Farrell**

E: rfarrell@lsh.co.uk T: 07921 354159

#### Alex Tross

E: atross@lsh.co.uk T: 07824 436885 ASHWELL 0116 254 1220 andash.co.uk

**ANDREW**+

Lambert Smith Hampton

### 0115 950 1414

These particulars do not constitute any part of any offer or contract. None of the statements contained herein are, or are intended to be statements or representations of fact or opinion by either Loughborough University or Andrew & Ashwell / Lambert Smith Hampton or their employees or agents. Neither Andrew & Ashwell / Lambert Smith Hampton nor their employees or agents are authorised to make or give any representation, guarantees or warranties whatsoever in relation to the above premises. Interested parties must satisfy themselves by inspection or survey on any matter or statement contained in these particulars are offered subject to them not having been let, sold or withdrawn and Andrew & Ashwell / Lambert Smith Hampton will accept no liability for consequential loss arising from these particulars or any negotiations in relation thereto. © Loughborough University August 2020.